MDR-7506

SERVICE MANUAL

Ver 1.1 2002.07



US Model AEP Model

SPECIFICATIONS

Type Circum-aural, closed
Driver units 40 mm dia., dynamic type
Impedance 63 ohms at 1 kHz
Sensitivity 106 dB/mW
Rated power 0.5 W
Power handling capacity 1 W

Power handling capacity 1 W Frequency response 5 - 30,000 Hz

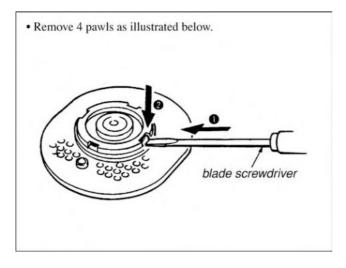
Cord 3 m (extended length) coiled cord with a

stereo unimatch plug

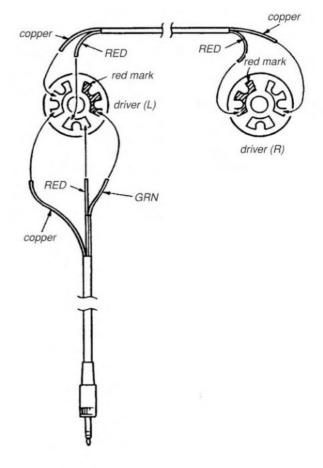
Weight Approx. 230 g (without cord)

1. DISASSEMBLY

Note: Follow the disassembly procedure in the numerical order given.



2. MOUNTING DIAGRAM



STEREO HEADPHONES

9-956-092-13 2002G0200-1 © 2002.07 Sony Corporation
Personal Audio Company

Published by Sony Engineering Corporation

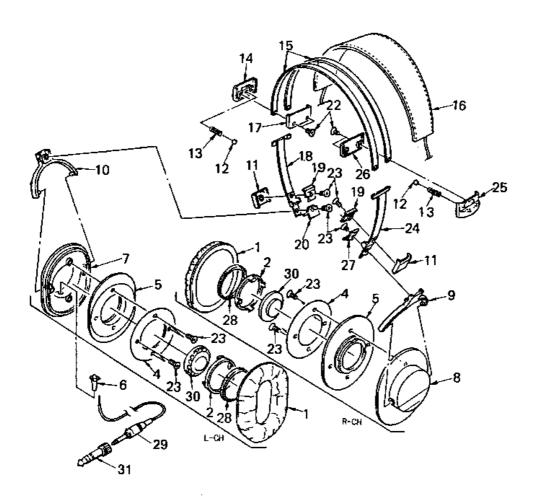


MDR-7506 Ver 1 1 2002 07

3. EXPLODED VIEWS

NOTE:

- -XX, -X mean standardized parts, so they may have some differences from the original one.
- Items marked "*" are not stocked since they are seldom required for routine service. Some delay should be anticipated when ordering these items.
- The mechanical parts with no reference number in the exploded views are not supplied.
- Hardware (# mark) list and accessories are given in the last of this parts list.



Ref. No.	Part No.	Description	<u>Remarks</u>	Ref. No.	Part No.	<u>Description</u>	<u>Remarks</u>
1	X-2113-124-1	PAD ASSY, EAR		19	2-113-123-11	LID, HINGE CASE	
2	2-113-129-01	STOPPER, DRIVER		20	2-113-130-11	LID (LEFT), HANGER	
* 4	2-113-152-02	REGISTER, FRONT		22	7-685-235-19	SCREW +KTP 2.6X10 TYPE2 SLIT	
* 5	2-113-140-01	PLATE, FRONT					
6	2-113-137-01	BUSHING		23	7-685-232-19	SCREW +KTP 2.6X5 TYPE2NON-SLIT	
				24	X-2113-102-1	SLIDER (RIGHT) ASSY	
7	X-4941-333-1	HOUSING (LEFT) ASSY		25	X-2113-115-1	CASE (RIGHT) ASSY, CLICK	
8	X-4941-334-1	HOUSING (RIGHT) ASSY		* 26	2-113-125-11	LID (RIGHT), CLICK CASE	
9	2-113-133-11	HANGER (RIGHT)		27	2-113-131-11	LID (RIGHT), HANGER	
10	2-113-132-11	HANGER (LEFT)					
11	2-113-134-11	CASE, HINGE		28	2-113-149-01	RING, URETHANE	
				29	1-580-792-21	CORD (WITH PLUG)	
12	7-671-113-01	STEEL, BALL 3		30	1-542-491-11	DRIVER (040F001P)	
13	2-113-146-01	SPRING, COMPRESSION		31	1-506-589-11	ADAPTOR, PLUG	
14	X-2113-116-1	CASE (LEFT) ASSY, CLICK		******	*********	**********	******
* 15	2-113-122-01	BAND, HEAD					
16	X-2113-112-1	CUSHION ASSY, HEAD				ACCESSORIES ********	
* 17	2-113-124-11	LID (LEFT), CLICK CASE					
18	X-2113-101-1				2-113-147-11	CASE, SOFT	

<u>MEMO</u>

REVISION HISTORY

Clicking the version allows you to jump to the revised page.

Also, clicking the version at the upper right on the revised page allows you to jump to the next revised page.

Ver.	Date	Description of Revision				
1.0	1990.10	New				
	1997.01	REVISED				
1.1	2002.07	Change of exploded views parts list.	(ENG-02030)			
		+				